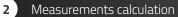
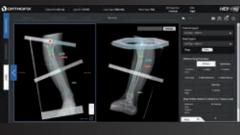
We've made one step beyond...



Upload of digital x-ray images



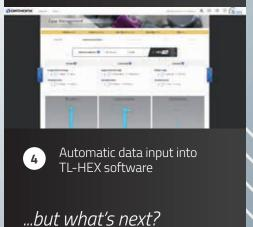






1

Frame templates in preplanning







Designed to facilitate pre-operative planning and post-operative correction treatment with TL-HEX software 2.X





FEATURES & BENEFITS

Direct upload of digital x-ray images into the software

Suggested lengthening calculation option

Anatomical angle indication for femur and tibia

Possibility to define the osteotomy level and the related translations

SURGEON BENEFITS

🥖 Automatic data input into TL-HEX software

- Frame templates in preplanning for precise rings positioning
- User-friendly measurements calculation support of the frame position
- Possibility to adjust the final outcomes
- Planning and visualization of the final bone correction





PATIENT BENEFITS

Accurate planning for the surgery directly on digital x-ray images

Precise frame measurement for an optimized prescription

Digitalized measurements for an accurate outcome

Manufactured by: ORTHOFIX Srl Via Delle Nazioni 9, 37012 Bussolengo (Verona), Italy Telephone + 39 045 6719000, Fax + 39 045 6719380

(€₀₁₂₃

For support: tlhexcustomercare@orthofix.com

www.tlhex.com www.orthofix.com

